

## Fiber Coupler

# Monolithic solution for Infrared applications



### **Features and Advantages**

Monolithic fiber coupler for the efficient coupling of broad area emitters into optical fibers.

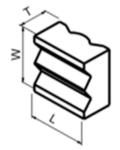
(\*) Product similar to image, see product drawing below.

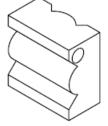
### **Product Specifications**

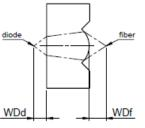
Product Code		ZLE000432 <sup>(1)</sup>
Specification Data	Unit	Value
Material		S-TIH53 (Ohara)
Length (L)	mm	$2.0 \pm 0.05$
Width (W)	mm	$2.0 \pm 0.05$
Thickness (T)	mm	$1.01 \pm 0.02$
Clear Aperture (A <sub>1</sub> x A <sub>w</sub> )	mm²	0.75 x 0.75
Numerical Aperture (NA) <sup>(2)</sup>		FA:0.6; SA:0.1
Refractive Index @ 808 nm		1.823
Distance Emitter Facet to Coupler (WD <sub>d</sub> )	mm	0.05
Distance Coupler to Fiber (WD <sub>f</sub> )	mm	0.27
Effective Focal Length (EFL) @ 808 nm	mm	FA: 0.05; SA: 0.24
AR Coating	nm	790 - 990
Transmission	%	> 99
Typical Coupling Efficiencies (for AR Coated Fibers)		
Emitter Width ≤100 μm, NA 0.1; Fiber Diameter 50 μm, NA 0.22	%	> 75
Emitter Width ≤100 μm, NA 0.1; Fiber Diameter 100 μm, NA 0.22	%	> 90
Emitter Width ≤200 µm, NA 0.1; Fiber Diameter 100 µm, NA 0.37	%	> 90
Emitter Width ≤200 µm, NA 0.1; Fiber Diameter 200 µm, NA 0.37	%	> 90
Surface Imperfections (DIN ISO)	10110-7	5/ 8x0.01; C5x0.063; L2x0.016; E0.2

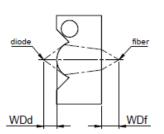
 $<sup>\</sup>overline{\ensuremath{^{(1)}}}$  Example for customization — customized coating and design on request.

#### **Product Drawing**









Side A is marked by point

Rev 06 | Updated October 20, 2022 | RoHS compliant 2011/65/EU and 2015/863/EU

 $<sup>^{(2)}</sup>$  For an emitter width of 100  $\mu m.$